# By/ BRITISH WIRING INC.

WIRE, TERMINALS & SUNDRIES
CATALOG
16th Edition
Copyright 2004

#### Member



20449 Ithaca,
Olympia Fields, IL 60461
Phone/Fax (708) 481 - 9050
e-mail: britishwiring@ameritech.net
web Page: www.britishwiring.com

# **CONTENTS**

Item	Page #
Asortment Packs Connectors/Grommets	8
Battery & Starter Terminals	10-11
Battery Cable & Grounding Braid	9
Bulbholders	16
Bullets & Sleeves (Snap Connectors)	15
Cable Clips	25
Dashboard Lights	16
Dimmer Switch Lead	29
Distributor Grommet	23
Fuseboxes & Fuses	20-21
Grommets	22-23
Hazard Switch	18
Headlamp Plugs & Pigtails	17 & 29
Multicore Cables & Prices	7
Multi-pin Connectors	26-27
Plugs (Headlamp, Alternator, Wiper, Dash, Washer)	17-18
Relays and Relay Housings	18-19
Resistive Wire	7
Sidelamp/Turn Signal Pigtails	29
Sleeving (PVC, Heat Shrink, Adhesive Shrink)	24
Speaker Wire	7
Steering Column Lead	29
Stickers & Labels	30-32
Tapes - Insulation & Harness	8
Terminals (Spades, Covers, Eyelets, PosiLock etc.	
Thin Wall Wire Prices	7
Tools - Crimping, Closing, Wire Stripper	28
Voltage Stabiliser Unit	18
Waterproof Multipin Connectors	27
Wiper Motor Lead	29
Wire and Wire Prices	2-7

#### **Shipping Charges**

The following information is for items in this catalog only. Please add 5% of total value to cover shipping and handling. Minimum Shipping is \$4.00 for orders up to 1 lb - catalog items only. Use order form in center of catalog. A new order form will be sent with your order.

(Harnesses ordered from separate listing sheets will have shipping added at UPS rates.)

## WIRE

All automotive wire is made up of a number of strands of copper wire. Needless to say, the more current the wires are required to carry, the greater the number of strands it needs, so a cable designated 28/0.30 is made up of 28 strands of wire, each measuring 0.30mm in diameter. The following table shows the various sizes and the general use of the wire.

Cable Size (Strands)	Carrying Capacity (Amps)	General Use
9 14	5.75 8.00	LT Ignition. Side and Tail Lamps and General Wiring
28	17.50	Headlamps. Major Accessory Feeds
44	25.50	Generator, Control Box and Ammeter
65 84 120	35.00 42.00 60.00	Alternator feed and Ammeter

To work out what size of wire you require use the following equation: AMPS = Watts/Volts

British 14 strand wire = 18 gauge US British 28 strand wire = 14 gauge US British 44 strand wire = 12 gauge US British 65 strand wire = 10 gauge US

We supply two types of wire for the classic car market - PVC and Braided.

## WIRE

Braided and Lacquered wire is now manufactured to give a more authentic appearance on the older cars. This is available as well as a vast range of standard PVC wire. The Braided and Lacquered wire is made with a PVC inner core and therefore contains all of the electrical properties of modern wire.

#### FOR THE FOLLOWING CABLE CHARTS: -

On the following pages we have listed the wire in the sizes and colors available. The 'P' column denotes PVC wire available and 'B' denotes Braided and Lacquered wire available. Due to restrictions on the manufacturing machinery 65/0.30 is the largest wire offered in Braided and Lacquered finish.

#### A SELECTION OF WIRE IS KEPT IN STOCK.

Orders may take up to six weeks to complete when wire is ordered from the UK. Please call for information.

The following Standard abbreviations are used in the following table:

B = Black	O = Orange	U = Blue
G = Green	P = Purple	W = White
K = Pink	R = Red	Y = Yellow
N = Brown	S = Slate	LG = Lt Green

#### 'Thin Wall' Wire

Although not a full range of sizes and colors yet, the modern 'thin wall' wire as used in the Automotive Industry today is available. Call for availability.

Size	Cross Section	Amps
24 / 0.2	0.75 sq mm	14.0
32 / 0.2	1.00	16.5
21 / 0.3	1.50	21.0
28 / 0.3	2.00	25.0
44 / 0.3	3.00	33.0
84 / 0.3	6.00	50.0

# WIRE

	Size:	9	14	28	44	65	84	120
B BG BN BO		PB P P	PB PB	PB PB	PB P	РВ	Р	Р
BP BR BS		PB P	PB P	РВ				
BU BW BY		PB P P	PB PB	PB PB PB	PB PB PB	P P		Р
G GB GK	2	PB PB	PB PB P	PB PB P	РВ			
GLG GN GO GP GR GS	J	P PB P PB PB	P PB PB P	P P PB PB P				
GU GW GY	,	PB PB PB	PB PB PB	P PB P	Р			
LG LGC LGC LGN LGC LGF	G ( N O	P P P P P	P P P	P P P P P				
LGS LGV LGV	<b>V</b>	P P	P P	Р				

# WIRE

K KB,	Size: KG,KN	9 I,KO,F	14 PB KP,KF	28 PB R,KU,F	44 (W,K)	65 Y (14 F	84 PVC 0	120 NLY)
N NB NG NLO	3	PB PB	PB PB PB P	PB PB PB P	PB PB PB	РВ	Р	Р
NP NR NS			PB PB P	PB PB	РВ	P P		Р
NU NW NY	,	РВ	P PB P	PB PB PB	PB PB PB	P PB	P P	Р
O,C	B,OG,	OLG,	os,o	U,OW	/,OY	(14 PV	C ONL	-Y)
P PB PG PK PN PO		PB PB P	PB PB PB P	PB PB P	РВ	Р		
PR PU PW		PB PB	PB P	P P PB				
PY			РВ	PB	РВ			
R RB RG RLC RN RO	3	PB PB PB	PB PB PB P	PB PB PB P	PB PB P	PB	Р	
RP RU		P P	РВ	P PB	РВ	Р		
RW RY		PB	PB PB	РВ	РВ		P	

# **WIRE**

S SB SG SP SR SU SY	Size:	9 P	14 PB PB PB P PB P	28 PB P P PB P	44 P P	65	84	120
U UB UK ULO UN UO UP UR US UW UY	<b>;</b>	PB PB	PB PB P P P P P PB PB PB	PB PB P P PB PB PB PB PB	PB PB PB	P		
W WB WK WLO WN WP WR WU WY		PB PB PB PB	PB PB P P P PB PB PB	PB PB P P P PB PB PB	PB PB P PB PB PB	P P P		
Y YB YG YLG YN YP YR YU YW	3	PB P PB P	PB PB P P PB PB PB PB	PB PB PB P PB PB P	PB PB PB	PB PB		P

# WIRE PRICING

	PVC Wires (see page 2 for Per Per								
equiv	alent US gauge	Metre	50m						
109	9 Strand		.50	25.00					
114	14		.65	32.50					
128	28		.90						
144	44		1.05	52.50					
165	65			105.00					
184	84			130.00					
120	120			150.00					
112	Speaker Ca	able (B/BW)	.70	35.00					
Brai	ided (& Lacq	uered) Wire	s						
409	9 Strand	,	1.45	72.50					
414	14		1.65	82.50					
428	28		2.00	100.00					
444	44			132.50					
465	65		4.00	200.00					
Braid	ded Wire - non	stock colors							
Provi	ded a minimum or	der of 10 metres	is place	ed any					
	can be produced		pto 65/0	.30)					
Allow	extra time for del	ivery.	Per	Per					
Thir	n Wall Wire		Metre	50m					
624	24 / 0.2	14.0 amps	.55	27.50					
632	32 / 0.2	16.5 amps	.65	32.50					
628	28 / 0.3	25.0 amps	.85	42.50					
644	44 / 0.3	33.0 amps	1.10	55.00					
684	84 / 0.3	50.0 amps	2.10	105.00					
Mul	ticore Cables	6							
901	2-core 9 strand	d Red & Black	.65	32.50					
902	2-core 14 stran	d Red & Black	.90	45.00					
903	2-core 28 stran	d Red & Black	1.35	67.50					
904	3-core 9 stran	d Red & Black	1.20	60.00					
905	3-core 14 stran	d R, B & Greer	1.70	85.00					
906	3-core 28 stran	d R, B & Greer	2.55	127.50					
907	7-core 9 strand	d (trailer lead)	1.80	90.00					
		R/B/G/Y/N/W/U	J						
New	Resistive or '	'Eureka" wire,	per ft.	. 1.50					

# Harness Tape & Assortment Packs

	Assortment		terminals on both ends- see harness li			sts	
	ness Tape. Self-bonding ot self-adhesive, 20 metre 3/4" Wide - black 1" Wide - black (no long 3/4" Wide - blue	roll. Pe	4.00	137 138	Battery Cable 37 Strand Black 37 Strand Red -	Special Order	Per Foot 2.50 2.50
459	3/4" Wide - grey		5.50	where	e a long cable run ry at the rear of ca	is required (e.g.	
Clot	h Insulation Tape			Dallei	y at the real of ca	')	
451 <b>Ass</b>	3/4" Wide-black cloth with 12.5 meters (41 feet) per ortment Packs. Selecti	roll.	6.00 ost	161 163	61 Strand Black 61 Strand Red -	Special Order	4.50 4.50
popu	ar part numbers in each ca	ategory.		Braid	ded Battery Ca	able	Per
SP1	Spades and covers 5 x 232, 5 x 233, 10 x 221 10 x 223, 20 x 222,	50 pieces	9.25	versio black	uthenticity on early on of the PVC cabl braid only. (Use 13 urs spec.)		Foot
BG1	Blanking grommets 6 x 543, 4 x 544, 2 x 545, 2 x 546, 2 x 548	16 pieces	5.20		37 Strand - 7/16" 61 Strand - 1/2"		4.00 6.00
GS1	Grommets	20 pieces	28.10	Grour	nding Braid		
	4 x 501, 5 x 502, 4 x 505, 3 x 503, 2 x 552, 2 x 555						Per Foot
CC1	Cable clips 5 x 947, 5 x 950, 4x 952 1 x 953	15 pieces 2	23.55		16/16 16 strands of size (Use with 137,138		2.60
CB1	Solder bullets & sleeves 10 x 311, 5 x 312, 30 x 301, 5 x 302	50 pieces	15.50		16/32 16 strands of size (Use with 161,16	2,163 size cable)	6.00
CB2	Crimp bullets & sleeves 10 x 311, 5 x 312, 6 x 309 20 x 314, 10 x 328, 3 x 34 (Can also solder these bulle	4	13.10	For sui 37 Stra 61 Stra	and 9.7 mm	r Clip Number 949, 950, 964 951, 952	

**BATTERY CABLES** 

For pre-assembled battery cables with

Page 8 Page 9

# BATTERY TERMINALS

Battery Terminals & Covers	
All plated brass except 991&992	Each
To suit all cable sizes.	
365 Negative Screw-down.	3.75
366 Positive Screw-down.	3.75
To suit #137, #139 & #116 cables	
369 Negative Solder Type	6.15
370 Positive Solder Type	6.15
370 Toshive Golder Type	0.13
To suit #161,#162, & #132 cables	
372 Negative Solder Type	6.15
373 Positive Solder Type	6.15
377 Red R/H 378 Black L/H 379 Black R/H (plastic covers)	2.15 2.373 2.373 2.992
To suit #137, #139 & #116 cables 361 Negative Solder Type 362 Positive Solder Type	Each 6.15 6.15
To suit #161,#162, & #132 cables 363 Negative Solder Type	6.15
Job Negative Joider Type	0.10

364 Positive Solder Type

993 Screws for 991/992

To suit #137, #139 & #116 cables 991 Negative Solder Type- cast bronze

992 Positive Solder Type- cast bronze

# BATTERY TERMINALS

#### **Ring Terminals**

To fit Starter, Solenoid and Grounding Points:

Points:	_	
To suit #137, #139 & #116 cables	Each	Per 50
281 1/4" Hole	1.20	60.00
282 5/16" Hole	1.20	60.00
283 3/8" Hole	1.20	60.00
289 Boot for above	1.15	57.50
1600 5/16" Hole, right angle type	2.70	135.00
292 5/16" Flag-type	1.60	80.00
293 3/8" Flag-type	1.60	80.00
281 to 286 16  292 to 295 289	538	<b>_</b>
To suit #161,#162, & #132 cables	Each	Per 50
284 1/4" Hole	1.50	75.00
285 5/16" Hole	1.50	75.00
286 3/8" Hole	1.50	
289 Boot for 281 to 286	1.15	
295 5/16" Flag-type	1.60	80.00
Terminal Boot		

Small Boot to suit 3/16 eye

on coils etc. (Same design

as #289 above)

1.10 55.00

Page 10 Page 11

6.15

22.00

22.00

0.50

# **TERMINALS**

#### **Spade Terminals**

For crimping tools see page 28



Type A Type B Type C Type D

4 /0 !!	Type	Max wi	re	Each Per 50		
<b>1/8</b> " 201	Α	14	use with speakers	.20	10.00	
3/16						
206	Α	28		.20	10.00	
208	В	28		.30	15.00	
210	С	28		.45	22.50	
211	Α	28	use in housings	.20	10.00	
1/4"						
221	Α	14		.20	10.00	
223	Α	28		.20	10.00	
224	Α	65		.20	10.00	
226	Α	28	use in housings	.30	15.00	
232	В	28		.30	15.00	
227	С	28		.25	12.50	
228	Α	65	use in housing	.30	15.00	
229	D	28	"piggy back"	.30	15.00	
234	С	28	use in housings	.30	15.00	
235	С	65	use in housings	.30	15.00	

<sup>&</sup>quot;use in housings" means spade has a little barb on the back to lock into place with plastic housings.

3/8"				
241	Α	65	.35	17.50
243	В	44	.35	17.50
245	С	65	.55	17.50
1/2"				
247	Α	120	1.20	60.00
249	С	120	1.20	60.00

# **TERMINALS**

#### **Connecting Terminals**





			Eachrei 50
200	1/4"	Male Blade	.50 25.00
994	1/4"	Double Blade	.50 25.00

#### **Posi-Lock Spade Terminal**

1/4" spade. If the wire is pulled it will not detach. . It is removed only by pulling on the cover which operates a lever action inside. ( mid 70's - on)





		219	220		
219	1/4"	Posi-lock spade		.35	17.50
220	1/4"	Black posi-lock cov	er	.20	10.00

#### **Covers for Spade Terminals**

995 1/4" Rigid white plastic cover, .20 10.00 similar to the 220. For 1/4" spades including 226 & 228







202	Size 1/8"	To suit Terminal: 201	.15	7.50
207	3/16"	206 & 210	.15	7.50
209	3/16"	208	.15	7.50
222	1/4"	221,223,227&229	.15	7.50
225	1/4"	224		7.50
233	1/4"	232		7.50
240	1/4"	extended cover for 227		25.00
242	3/8"	241	_	12.50
244	3/8"	243		12.50
248	1/2"	247	1.70	85.00

# **TERMINALS**

#### **Standard Eyelets**

For wires up to 28 strand	Each Per 50
251 1/8"	.30 15.00
252 3/16"	.30 15.00
253 1/4"	.30 15.00
254 5/16"	.30 15.00
255 3/8"	.30 15.50
For wires over 28 strand	
256 3/16	.30 15.00
257 1/4"	.30 15.00
258 5/16"	.30 15.00
259 3/8"	.30 15.00
260 1/2"	.45 22.50

# Rubber Insulation Sleeves: 1 inch long to suit all straight terminals (not flag). Will stretch to much larger diameter to fit.

261	1/16"	i.d. for smaller diameter wires	.15	7.50
261L	1/8"	i.d. for larger diameter wires	.15	7.50

538 Boot for 3/16 eye on coil etc. - 1.10 55.00 see picture on page 11.



#### **Fork Terminals**

		Each Per 50
262	3/16" Up to 28 strand wire	.40 20.00
263	3/16" Over 28 strand wire	.40 20.00
264	3/16" Flag-type	.60 30.00

#### Flag-type Eyelets

272 3/16" For wires up to 28 strand .40 20.00

# BULLETS & SNAP CONNECTORS

A

<b>Bullet C</b>	onnectors
-----------------	-----------

Ban			
For c	rimping or soldering:	Each	Per 50
309	to fit 9 strand pvc wire	.15	7.50
314	to fit 14 strand pvc wire	.15	7.50
328	•		7.50
344	to fit 44 strand pvc or braid wire	.15	7.50
317	to fit 9 strand braided wire	.15	7.50
318	to fit 14 strand braided wire	.15	7.50
DII	et Connectors		
Sulta	ble for soldering only:		
301	to fit wire up to 28 strand	.25	12.50
302	to fit wire over 28 strand	.25	12.50
Loo	se Sleeve Bullets		
303	not currently available		
Gro	unding Clip		
990		4.00	
()		OX	
			2
		$\vee$	
31	.1 312 323 333 335	990	)

Snap	Connector Sleeves	Each	Per 50
311	Single sleeve (joins 2 bulleted wire	s) .45	22.50
312	Double (joins up to 4 bulleted wires)	.55	27.50
323	Triple (joins up to 6 bulleted wires)	2.75	
324	Four-way (joins up to 8 wires)	4.00	
333	Three-way (3 wires each isolated)	5.50	
335	Five-way (for 5 wires each isolated)	5.50	
336	Ten-way - Jaguar applications	12.00	
	(as 335 but with 5 isolated doubles)		

#### 4 mm Bullets European & Japanese Cars

306	Male Bullet and Cover	.35	17.50
307	Female Bullet and Cover	.35	17.50

Page 14 Page 15

# **BULBHOLDERS**

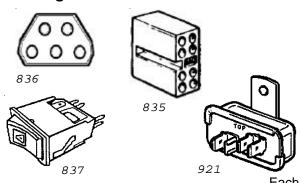
	in Bulbholders to fit 5/8" hole. A single contact for center of bulb.	Each 4.60
-	Grounded through body of	
	bulbholder. (e.g. Panel lights which	
	only need a ground.)	
	Fixing Ring is isolated from body of	4.60
	bulbholer. It has a separate contact for second wire. (e.g. Ignition Warn-	
	ing light which does not go to ground.	
LB987	Screw-in bulb for 611 & 612 holders	1.25
		^
R		/ 3
LB98	7 611 612 614 615 617-	-20
ush	-in Bulbholders- to fit 1/2" tube	Each
14	Plastic bulb holder, has two wire	3.20
	contacts. Normally fitted in a plastic tube. Includes LLB504 bulb.	
	•	
LB504	3 watt bulb for 614 to use in dash lamps (halogen)	1.25
	LLB504	!
)ash	board Warning Lights	
615	To fit a 3/8" Tube with contact	3.50
	for 2nd wire, takes LLB281.	
LB281	BA7 bulb for 615 holders	1.25
	LLB28	1
	To fit 1/2" hole, has two 1/4" spade fittings, has bulb built in.	
17	Green bulbholder assembly	3.50
618 619	Blue bulbholder assembly Red bulbholder assembly	3.50 3.50
520	Amber bulbholder assembly	3.50

# PLUGS (Supplied with Terminals)

	(Supplied mail 10 miles)	
<b>3-Pi</b>	n Type Headlamp Plug Plug for standard sealed seam unit-	Each 3.50
000	with terminals	3.50
812	Plug as above (808) that also has	6.20
	an under slung sidelamp fitting, with	
- ·	terminals	
2450	Extra terminals for 808 or 812	.40
6		
6	Ing w	
<b>S</b>		Ž\Î
	801 804	7000
	801 804	808
Alte	rnator Plugs	Each
801	Standard Lucas Single Plug for	4.50
	16ACR alternators (supplied with	
	terminal set of 3/8", 3/8" & 1/4" spades).	
801T	Additional terminal set for the 801	1.20
804	4TR Alternator Regulator Unit	2.75
<b>0</b> //∩1	XKE S3,V12 Ignition Amplifier Plug	2.75
3401	(similar to 804 but with "key" slot)	2.7
Win	er Motor Plug	
wip	crimotor riag	Each
805	Standard Lucas	3.00
	Two-Speed	
	805	Each
211	Extra terminals for 805	.20
Was	sher Pump Plug	,
	mer ramp ring	Each
841	Standard Washer	1.60
	Pump Plug -	
	(Two 1/4" spade terminals forming a 'T' shape,	
	comes with terminals)	
	comes marterminale,	

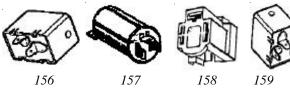
# Dash Components, Relays & Housings

#### Dash Plugs, Hazard Switch, Voltage Stabilizer



		Lacii
835	Plug for Hazard Warning Switch with	4.50
	5 or 6 pins. Has 3mm round pins on	
	back. (Lucas 152SA)	
836	For other switches with 3mm round	3.00
	pins on back. (Lucas 159SA)	
837	Hazard switch with pins, use with	30.00
	835 plug	
921	Voltage stabilizer unit, cars 1967-on	18.00

#### **Relays and Housings**



		Each
156	2-pole flasher relay	13.75
157	3-pole flasher relay	14.50
158	Housing for 156, 157 or 159, supplied with terminals	3.50
159	2-pole hazard flasher relay	13.50

# Relays & Housings







			-	
	816	817	818	Each
814	•	elay base hou h fusebox 15	•	30.00
816	relays. With	ing for 818 8 out mounting th terminals.		2.50
817	"tongue and line. Fuseho	h bracket whi I groove" toge older #146 wil & 820. With t	ether in Il also link	3.25
818	fan, headlar	2 volt relay for mps etc. 4 pir ple pole doub	n on/off.	8.00
	819	820	DB10	Each

820

819 Lucas 6RA 4-pin relay. One "pin" has connectors for 2 wires.

820 5-pin changeover relay ,SPDT (single pole double throw)

11.50

28.00

DB10 Eight-way relay for turn signals

145.00

3.25

2073 XJ,TR7/8 relay housing similar to 817. Slots onto metal plate. Fits 818 relays. Supplied with terminals

Page 18 Page 19

# **FUSEBOXES**

Glas	s Fuses		Each	per 50	
110	10 Amp	$\triangle$	.40	20.00	
115	15 Amp		.40	20.00	
125	25 Amp		.40	20.00	
135	35 Amp		.40	20.00	
150	50 Amp		.50	25.00	
Blade Fuses					
171	5 Amp		.25	12.50	
172	7.5 Amp		.25	12.50	
173	10 Amp		.25	12.50	
174	15 Amp		.25	12.50	
175	20 Amp		.25	12.50	
176	25 Amp	<b>₩</b>	.25	12.50	
177	30 Amp		.25	12.50	

#### **Single Fuse Holders**





141	In-line type for glass fuses.	Each	per 50
146	Blade fuseholder to attach to	1.35	67.50
	side of Relay Housing #817	1.35	67.50
	(Use as many as required)		

eplacement clamp style holder,

Each 0.60

1401 Replacement clamp style holder, glass fuses - need 4 per fuse.

#### Fusebox - 2 way

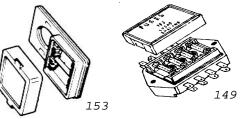


Each 25.50

Lucas 2-way fusebox, for glass fuses & spade terminals, with cover

# **FUSEBOXES**

#### Fuseboxes - 3,4,6,12,16 way



Each
Three way fusebox, glass fuses, for
Spitfire and others - if a new grommet
is needed, it takes a # 552 (page23)
Lucas 7FJ 4 -way fusebox to take
34.00

glass fuses - **side entry**152 | Lucas 7F.L4 -way fusebox to take | 43.00


152 Lucas 7FJ 4 -way fusebox to take 43.00 glass fuses - **rear entry** 



148

Each
47 4-way fusebox to take blade fuses
7.00
48 6-way fusebox to take blade fuses
7.50

140 Lucas 12-way fusebox, for glass 40.00 fuses, spade terminals, (not shown)



Each
151 16-way fusebox to take blade fuses, 30.00
5"long, 2" wide and 3 1/2" wide
including fixing brackets. Can be used
with 4-way relay base housing # 814.

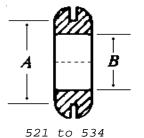
Page 20 Page 21

# **GROMMETS**

#### **PVC Grommets**

"A" = Size of hole grommet fits, not its diameter.

	Hole "A"	Bore "B"	Each	Per 50
521	1/4"	5/32"	.25	12.50
522	5/16"	7/32"	.25	12.50
525	3/8"	5/16"	.25	12.50
526	7/16"	5/16"	.25	12.50
527	1/2"	5/16"	.25	12.50
529	5/8"	7/16"	.25	12.50
530	11/16"	1/2"	.25	12.50
531	3/4"	1/2"	.30	15.00
533	1"	3/4"	.65	32.50
534	1-1/4"	1"	.65	32.50





#### **Blanking Grommets**

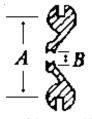
	Hole "A"	Each	Per 50
541	1/4"	.25	12.50
542	5/16"	.25	12.50
543	3/8"	.25	12.50
544	1/2"	.30	12.50
545	5/8"	.35	12.50
546	3/4"	.40	25.00
547	7/8"	.50	25.00
548	1"	.50	25.00
549	1 1/4"	.80	40.00
550	1 1/2"	.90	45.00
558	2"	1.30	65.00

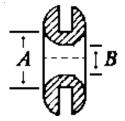
# **GROMMETS**

#### **Rubber Grommets**

	Hole "A"	Bore "B"	Each	Per 50
501	1/2"	1/8"	.85	42.50
502	3/4"	1/8"	.95	47.50
505	1"	7/32"	1.75	87.50
503	1-1/4"	5/32"	1.45	72.50
507	1-1/4"	3/8"	1.75	87.50
504	1-1/4"	5/8"	2.20	110.00
509	1-3/8"	1/2"	2.10	105.00
510	1-1/2"	1/2"	2.75	137.50
508	1-3/4"	3/8"	2.75	137.50
506	1-3/16"	9/32"	5.75	287.50

All of the above Grommets except 506 are suitable for standard metal panels. 506 allows for a 1/4" panel and is therefore ideal for use in fiberglass. All grommets have a "semi-blind" center so the bore size shown is a minimum but can be stretched to suit.





501 to 510

551 to 555

Hole "A"	Bore "B"	Each	Per 50
1/2"	1/4"	1.20	60.00
3/4"	1/2"	1.45	72.50
1"	3/4"	1.55	77.50
1-1/4"	1"	1.75	87.50
1-1/2"	1-1/4"	2.85	142.50
	1/2" 3/4" 1" 1-1/4"	1/2" 1/4" 3/4" 1/2" 1" 3/4" 1-1/4" 1"	1/2"       1/4"       1.20         3/4"       1/2"       1.45         1"       3/4"       1.55         1-1/4"       1"       1.75

Page 23

#### **Distributor Grommet**

540 Low tension lead grommet for the standard Lucas distributor



.55 27.50

Page 22

# **SLEEVING**

#### **PVC Sleeving**

Sleeving is ideal for lengths of wiring where extra protection is required. The sleeving is made from a high grade PVC and has a good resistance to oil, water, and acid.

		14	28	14	28	
		strand	strand	strand	strand	
	Inside	PVC	PVC	braid	braid	Per
	diameter	wires	wires	wires	wires	Metre
703	3 mm	1	0	0	0	.30
704	4 mm	1	1	1	0	.45
705	5 mm	2	1	1	1	.55
706	6 mm	3	2	2	1	.60
708	8 mm	4	3	3	2	.90
710	10 mm				3	1.00
712	12 mm					1.50
714	14 mm					1.85
716	16 mm					2.25
718	18 mm					2.45
720	20 mm					2.55
725	25 mm					3.40

The 'wires' column is a guide to how many wires will pass through. Make allowances for larger cables or very long runs.

# **Heat shrink sleeving:** Inside diameter before heating. Shrinks to 1/2 this size.

perore	nealing. 5	ninks to 1/2 this size.	Per
			Metre
723	3 mm	(1/8")	.95
726	6 mm	(1/4")	2.00
729	9 mm	(1/3")	2.70
732	12 mm	(1/2")	3.00
739	19 mm	(3/4")	4.00

# **Adhesive heat shrink sleeving:** Inside diameter before heating. Shrinks to 1/3 this size.

746	6 mm	price per 2 ft. length	2.40
752	12 mm	price per 2 ft. length	3.20
759	18 mm	price per 2 ft. length	7.00
764	24 mm	price per 2 ft. length	9.00

# CABLE CLIPS

#### **Cable Clips - Nickel Plated**



	Fixing	Cable	943 to	955
	Hole	Dia.	Each	Per 50
943	3/16"	3/16"	not currently a	vailable
947	3/16"	9/32"	1.40	70.00
948	11/32"	9/32"	1.50	75.00
949	9/32"	3/8"	1.65	82.50
950	3/16"	3/8"	1.65	82.50
951	11/32"	7/16"	1.65	82.50
952	3/16"	1/2"	1.65	82.50
953	3/16"	5/8"	1.70	85.00
954	5/16"	5/8"	1.70	85.00
955	11/32"	5/8"	1.90	95.00

### Cable Clips (Black PVC)

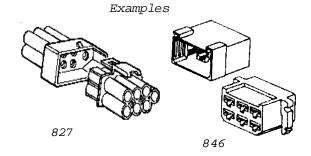


961	+ ~	974
	τo	

	Fixing Hole	Cable Dia.	Each	Per 50
961	9/64"	3/16"	.30	15.00
962	9/64"	1/4"	.30	15.00
963	9/64"	5/16"	.30	15.00
964	9/64"	3/8"	.30	15.00
965	9/64"	7/16"	not currently a	available
966	9/64"	1/2"	.45	22.50
968	9/64"	9/16 - 5/8"	.75	37.50
971	9/64"	11/16" - 1"	.80	40.00
974	9/64"	7/8" - 1"	.85	42.50

Page 24 Page 25

# MULTI-PIN CONNECTORS



Assembles are supplied with the two mating halves and correct number of terminals.


Terminals may be purchased separately.

See next page.

3mm Pin & Socket type

821	1 - Way Assembly	2.20
822	2 - Way Assembly	2 <b>.7</b> 5
823	3 - Way Assembly	3 <i>2</i> 5
824	4 - Way Assembly	4.00
825	5 - Way Assembly	4.70
827	7 - Way Assembly	6 <i>4</i> 0
829	9 - Way Assembly	7.00
1/4"	Spade & Tab Type	
17-7	opude a rab Type	Each
842	2 - Way Assembly	2.35
843	3 - Way Assembly	2.75
844	4 - Way Assembly	3.10
846	6 - Way Assembly	4.00
848	8 - Way Assembly	9.20
0.0		
851	11 - Way Assembly	10.50
		10.50 15.75
851	11 - Way Assembly	

# MULTI-PIN CONNECTORS



	erproof Multiway Pin & Socket type	Each
853 855 857 859	3-Way 5-Way 7-Way 9-Way	9.50 11.00 13.00 14.00
# 821	ninals: Pins and Sockets for to # 829 & # 853 to # 859. be ordered separately.	Each
831 832 833 834	Pin terminal upto 14 strand wire Socket terminal upto 14 strand wire Pin terminal over 14 strand wire Socket terminal over 14 strand	.35 .35 .35 .35
# 842	ninals: Spades and Tabs for 2 to # 852. be ordered separately.	Each
226 228 234 235	1/4" Female up to 28 strand wire 1/4" Female over 28 strand wire 1/4" Male up to 28 strand wire 1/4" Male over 28 strand wire	.30 .30 .30

Page 26 Page 27

Each

## **TOOLS**



TT85 A heavy duty ratchet style hand crimping tool for bullets. Extremely efficient hexagonal crimp.



55.00

30.00

SSC1 A plier type tool that snaps bulleted wires into snap connectors in seconds.



PR4 A heavy duty ratchet style spade crimper. Accomodates three sizes of spades and crimps terminal and insulation at the same time.



AST4 Wire stripper and crimping tool 12.00 for spade type terminals. Not for use with bullets.

# PIGTAILS & LEADS

**Headlamp Pigtails:** A headlamp **plug** (p.17) & 35" **UW,UR** & **B** wires, grommet, **sleeve** & bullets. Chart below reads P for PVC and B for Braid.

	UW	UR	В	Plug	Sleev	e Each
141	Р	Р	Р	808	Р	11.00
141BB	В	В	В	808	В	18.00
141XB	В	В	Р	808	В	17.00
141XP	В	В	Р	808	Р	14.00
813	Р	Р	Р	812	Р	17.50

#### Turn/side Lamp Pigtails. (2)

36" length of wires (**GW**,**R**,**B**) for RHS and (**GR**,**R**,**B**) for LHS with 30" **sleeve** and bullets one end, cut to fit other end. Chart below reads P for PVC and B for Braid.

	GW	GR	R	В	Sleev	<b>/e</b> Pair
BW51PP	Р	Р	Р	Р	Р	14.00
BW51XP	В	В	В	Р	Р	16.00
BW51XB	В	В	В	Р	В	18.00

#### **Steering Column Lead**

A 4-Core steering column harness which caters for indicators and horn. This is thin wall PVC wire with a tighter & thinner gauge braid to ensure fit down the stator tube. The wire colors are N/B, G/N, GW, & G/R. Other core sizes can be made to order.

104 4-core lead with terminals per ft. 4.65

#### **Dimmer Switch Lead**

Dimmer switch extension lead which is used to connect a floor mounted dimmer switch to the main harness. Made in a similar style to the steering column harness, this comes with Blue, Blue/White, and Blue/Red Wires.

102	Forks one end & bullets other	per ft.	3.60
103	Spades one end & bullets other	per ft.	3.60

#### **Wiper Motor Lead**

A braided 2-core Purple & Black wiper motor lead which is designed to fit around the windscreen on older cars.

105 2-core wiper motor lead per ft. 2.70

Page 28 Page 29

## **STICKERS**

Web page has color pictures

ST111 \$ 3.00 3" by 2" WARNING
WHEN USING BOOST START
OBSERVE POLARITY OF
BATTERY. SUPPLY VOLTAGE MUST
NOT EXCEED 16V. OTHERWISE
DAMAGE TO THE IGNITION
SYSTEM WILL OCCUR.

ST113 \$ 3.00 4" by 1" IMPORTANT
THIS VEHICLE IS WIRED
NEGATIVE EARTH

ST115 \$ 4.50 4" by 2" MPONFANT WARNING

1 THIS MEMOLE IS WINED

NEGATIVE EARTH

2 OR NOT MUNE FROM WITH
SATTENY DISCONDECTED.

2 SATTENY OVERFALING LEADS YO
COMPOSION THE ADD LEVEL MUST
NOT EXCEED THE TOP EDEE OF
SEPARATORS IN SATTERY

ST122 \$ 7.50 for block of 5 labels. 0.75" by 6.5" each label

LUCAS INGLERO INTERVIED	LUCAS BYGLARD SHITHTEE	LUCAS INGLAND NUMBER INCLAND	LUCAS SMOLAND FARSINGED	DIGG AND CANDERS
LUCAS	LUCAS	LUCAS	EUCAS	LUCAS
INCLANDI	INULANO	DIGLAND	ENGLAND	Dec. and
PETRINTRO	INTENNISO	HITTINGS	INCOMES	militarisi
LUCAS	LUCAS	LUCAS	LUCAS	LUCAS
BYG AND	INGLAND	INCLAND	BIGLAND	INCLINE
BYDVOLD	INTENTED	NOTING	RETERTED	ARTHRIO
LUCAS	LUCAS	LUCAS	LUCAS	EUCAS
INCLAND	ING AND	INCLUME	(MQLAND	ING. AND
INTERPER	INCIDENCE	INCLUME	MATERIALD)	PROPERTIES
LUCAS	LUCAS	LUCAS	LUCAS	LUCAS
ENG. AND	militano	PNG. AAEI	MILLUSO	INCLARE
NUTREBE	militano	METERTED	RETRICTO	INCLARE
LUCAS	LUCAS	LUCAS	LUCAS	LUCAS
INGLAND	IND, AND	ING, AND	DIGLAMO	DIGLAMO
MITINTIO	INTERNIO	MITINTIO	MEDITO	INTENTIO
LUCAS	LUCAS	LUCAS	LUCAS	LUCAS
INCLENCI	ING. AND	INGLAND	HILLAND	INCLAND
INTENTES	INTENTED	MEDICIDI	HUMATUI	INCHATES
LUCAS	EUCAS	LUCAS	LUCAS	LUCAS
INCLAND	BELIND	INCLAND	INGLANO	ING AND
INCLAND	BETINDE	INCOME	INCOMES	INCOME

## **STICKERS**

Web page has color pictures

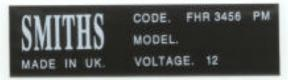
ST128 \$ 2.50 2.75" by 0.5"



ST129 \$ 2.50 2.75" by 0.75"



ST130 \$ 2.50 2.75" by 0.75"



ST156 \$ 4.00 3" by 1"



ST172 \$ 4.00 4" by 1"

I MPORTANT
THIS VEHICLE IS WIRED
POSITIVE EARTH

# **STICKERS**

Web page has color pictures

\$T200 \$ 9.00 for set of 3 labels, top 5.25" by 2.25" middle 4.75" by 2.5" bottom 4.25" by 1.25"



ST270 \$ 4.00 2.5" by 1"



ST272 \$ 3.00 1.5" by 5.75"



ST990 \$ 8.00 2.75" by 1.25"



# **NOTES**

Qty	Part #	W	ire Color /	Descr	iption		Pri	ice Ea	ch	Total Price
Dlagga 11	se reverse side	if required					Fro	m Othei	r Side	
Name	se reverse side	ir required						lerchand		
Street								Sub-To	tal	
	4 7in							oing (Pa imum \$		
City, S	ι, ∠ιρ 						s	UB-TO	ΓAL	
E-mail							IL Re	esidents	7.75%	
								TOTAL	_	
Paymer	nt By:	Visa	MasterCa	rd	Discover		Chec	ck/Mon	-	
Card Nu	mber									imum Credit l Order: \$ 20.
Valid Th	nrough									
	Payable to: <b>Bı</b> <b>20449 Ithac</b> a		ng	Day ti	me phone	e (	)	-		Signatu
	Olympia Fie	lds, IL 60	<b>)461</b>	Eveni	ng phone	(	)	-		
web page	08-481-9050 e: www.Briti			Fax ni	ımber	(	)	-		
3-ma11: <b>B</b>	ritishWiring	g@Amerite	ecn.net							